#### **Step-by-Step Guide for Abstract Submission**

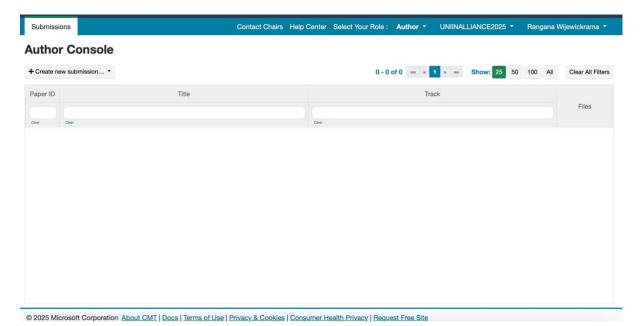
# The 11<sup>th</sup> Consecutive Annual Undergraduate Research Symposium UNI-IN ALLIANCE – 2025

1<sup>st</sup> step: Click the following link and log in using your existing CMT account or register for a new account. (those who are new to the CMT system)

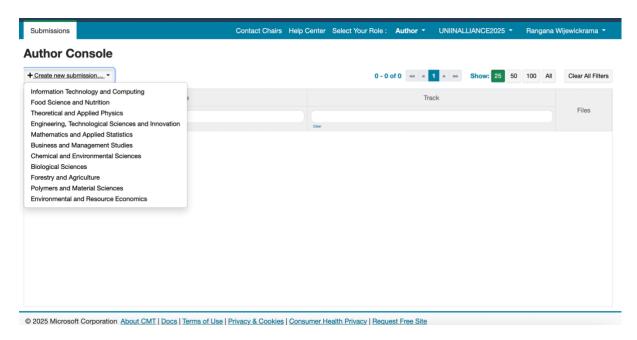
### https://cmt3.research.microsoft.com/UNIINALLIANCE2025

	About CMT	Help Center	Docs	
Microsoft CMT				
Email *				
Email				
Password *				
Password				
Log in				
Forgot your password? New to CMT? Register				
The 11th Consecutive Annual Undergraduate Research Symposium UNI-IN ALLIANCE 2025				
© 2025 Microsoft Corporation About CMT   Docs   Terms of Use   Privacy & Cookies   Consumer Health Privacy   Request Free Site				

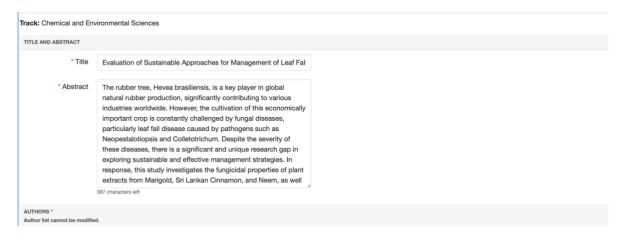
2<sup>nd</sup> step: Once you log in, you will see the author console window.



### 3<sup>rd</sup> Step: Click on "Create new Submission" and select the track (theme/session, which most suits your abstract content).



# 4<sup>th</sup> Step: Enter your Abstract Title and the Abstract (Not the extended version) in the space given.



## 5<sup>th</sup> Step: Answer the set of questions and upload the abstract into the portal. Strictly follow the instructions provided for the format.

File format: Title page, Abstract without the title page and the extended abstract should be submitted in Microsoft Word (.docx or .doc)

Declaration Form can be submitted either in word or Pdf format.

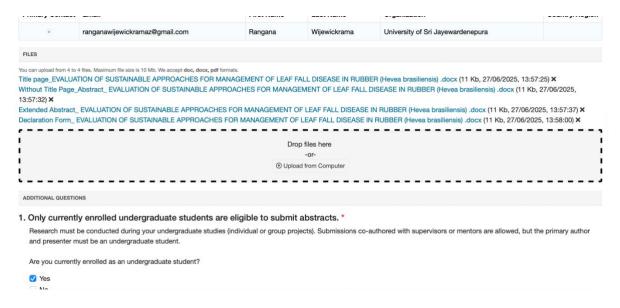
Please submit four files.

- 1. Title page: Microsoft Word (.docx or .doc)
- 2. Abstract without the Title page : Microsoft Word (.docx or .doc)
- **3. Extended Abstract**: Microsoft Word (.docx or .doc)
- 4. Declaration form (use the given format -word or pdf)

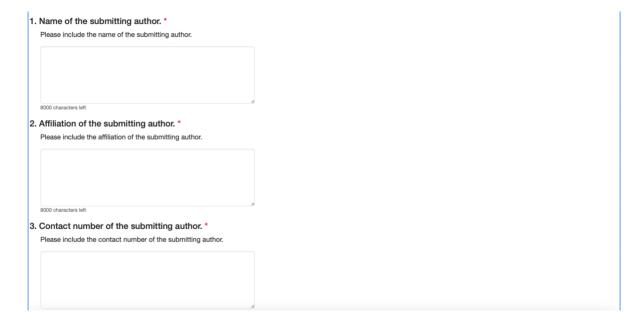
Rename the files as follows before uploading them into the system.

- 1. Title page\_Title of your abstract (Should contain all five pages, including cover page, one-page abstract, and the extended abstract)
- 2. Without Title page Abstract Title of your abstract (Should contain only one page)
- 3. Extended Abstract\_Title of your abstract (Should contain only three pages; that is extended abstract)
- 4. Declaration Form Title of your abstract

#### Those who have submitted without renaming as requested will not be processed.



#### 6th Step: Answer to the additional questioned asked and Click on Submit.



6 <sup>th</sup> Step: Then, you will be directed to "Edit Conflict of Interest" window. Click on "Done" and can see the submission summary.
The submission process is now completed. You can logout from the system.
END.